

OSH management in Human health and social work activities— what are European workplaces telling us?

4 May 2022







### **Agenda**

- 10:00 10:10 Welcome and introduction
  - Xabier Irastorza and William Cockburn (EU-OSHA)
- 10:10 10:30 European Survey of Enterprises on New and Emerging Risks (ESENER)
  - Xabier Irastorza (EU-OSHA)
- 10:30 11:00 Human health and social work activities
  - Ioannis Anyfantis and Xabier Irastorza (EU-OSHA)
- 11:00 11:15 View from the European Commission
  - Maria-Teresa Moitinho de Almeida, DG EMPL C.2 Health and Safety at Work

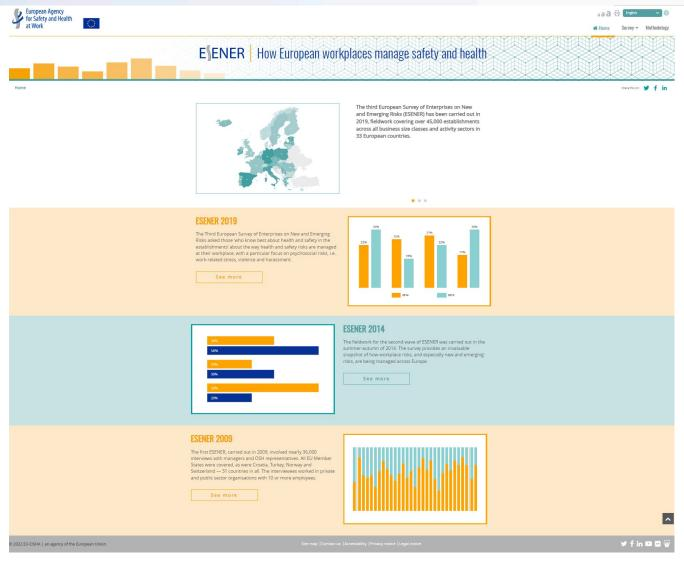
#### Break

- 11:20 12:00 View from the European Sectoral Social Partners
  - Leonie Martin (HOSPEEM), Sylvain Renouvel (Federation of European Social Employers)
    and Adam Rogalewski (EPSU)
- 12:00 12:25 Psychosocial risks in health and long-term care sectors
  - Paula Franklin (ETUI)
- 12:25 12.30 EU-OSHA forthcoming plans
  - Lorenzo Munar (EU-OSHA)
- 12:30 Closing remarks
  - Xabier Irastorza and Malgorzata Milczarek (EU-OSHA)





# The European Survey of Enterprises on New and Emerging Risks - ESENER







# EU-OSHA - Who we are www.osha.europa.eu

The European Union body responsible for the collection, analysis and dissemination of relevant information to serve the needs of those involved in safety and health at work.

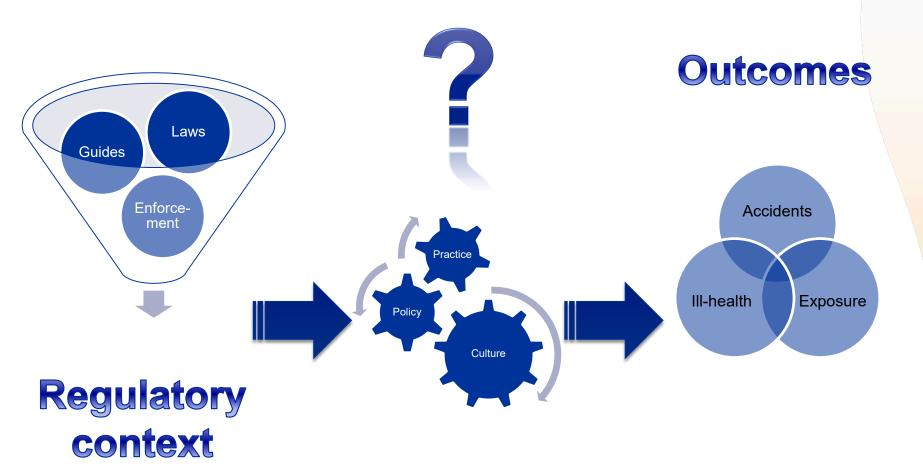
- One of 40 EU agencies
- Governed by European law
- Mostly financed from the general EU budget
- Independent in the execution of its mission/tasks
- A tripartite network organisation, closely linked to EU actors and national networks through the <u>national focal points</u>
- Legislation inspection. NO





#### **ESENER** – a bit of history

#### What can an enterprise survey tell us?







# ESENER Methodology and Ongoing projects www.esener.eu

Three waves: 2009 – 2014 – 2019

| ESENER 2019   |  |  |
|---|--|--|
| Mode: telephone (CATI)/ Online option   | Countries: 33  |  |
| Establishments surveyed: 45,420   | Business size: 5 employees on  |  |
| Activity sector: all, including public  | <b>Respondent</b> : person 'who knows best' about OSH in their establishment |  |
| Topics: OSH management, psychosocial risks, worker participation, drivers and barriers to |  |  |

#### **Comparability ESENER 2014 and 2019!**

| Publication date | Project   |
|------------------|---|
| 2022             | Psychosocial risk management in micro and small enterprises           |
|                  | ESENER Overview report: (1) legislation and (2) worker representation |
|                  | Human health and social work activities                               |
| Late 2022        | Education   |
| Early 2023       | Accommodation and food service activities Transportation and storage  |

All covering impact of COVID-19



OSH



### **ESENER 2019 –sample size**

| Country        | Interviews for ESENER 2019 |  |
|----------------|----------------------------|--|
| Austria        | 1,503                      |  |
| Belgium        | 1,506                      |  |
| Bulgaria       | 755                        |  |
| Croatia        | 740                        |  |
| Cyprus         | 757                        |  |
| Czech Republic | 1,552                      |  |
| Denmark        | 1,513                      |  |
| Estonia        | 758                        |  |
| Finland        | 1,505                      |  |
| France         | 2,251                      |  |
| Germany        | 2,264                      |  |
| Greece         | 1,501                      |  |
| Hungary        | 1,504                      |  |
| Iceland        | 753                        |  |
| Ireland        | 750 <b>+ 1250</b>          |  |
| Italy          | 2,251                      |  |
| Latvia         | 756                        |  |

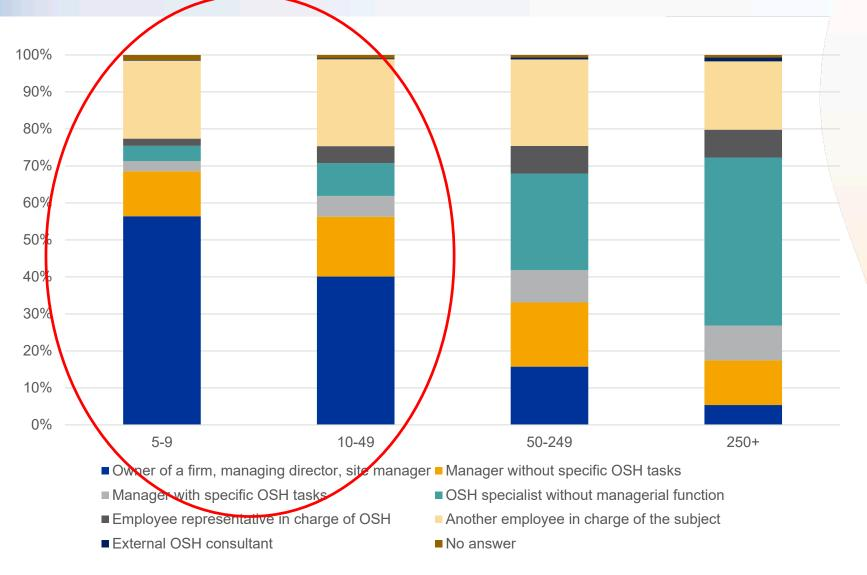
| Country         | Interviews for<br>ESENER 2019 |
|-----------------|-------------------------------|
| Lithuania       | 754                           |
| Luxembourg      | 773                           |
| North Macedonia | 752                           |
| Malta           | 453                           |
| Netherlands     | 1,521                         |
| Norway          | 1,501 <b>+ 450</b>            |
| Poland          | 2,250                         |
| Portugal        | 1,493                         |
| Romania         | 1,500                         |
| Serbia          | 751                           |
| Slovakia        | 756                           |
| Slovenia        | 767 <b>+ 300</b>              |
| Spain           | 2,266                         |
| Sweden          | 1,512                         |
| Switzerland     | 1,502                         |
| United Kingdom  | 2,251                         |
| Total           | 45,420                        |





#### **ESENER 2019 Respondent EU27 (in %)**

'Person who knows most about safety and health at the workplace'







#### **ESENER 2019**

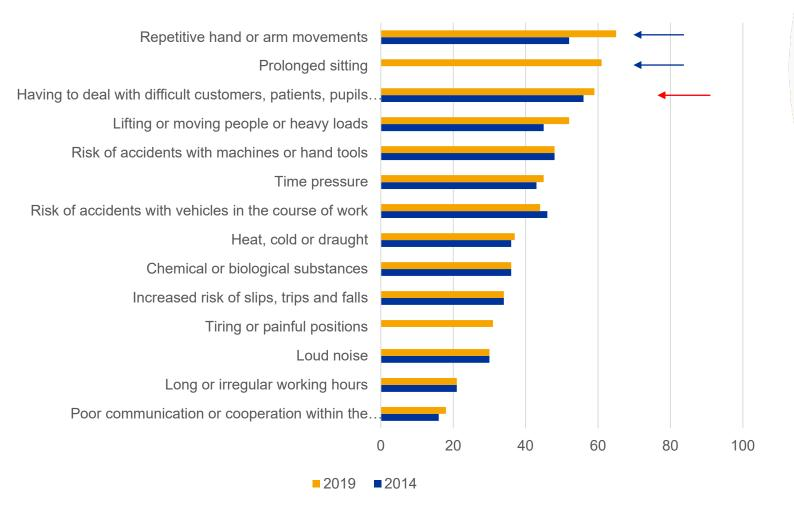
# What are the main risk factors affecting workers' safety and health in Europe?





### Risk factors present in the establishment, 2014-2019

(% establishments, EU27)

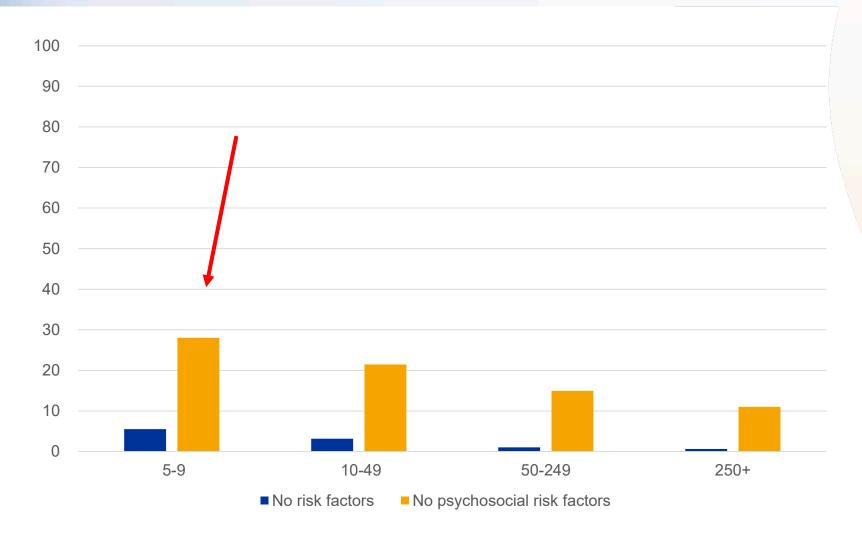


Base: all establishments in the EU27.





# No risk factors present in the establishment, by size 2019 (% establishments, EU27)



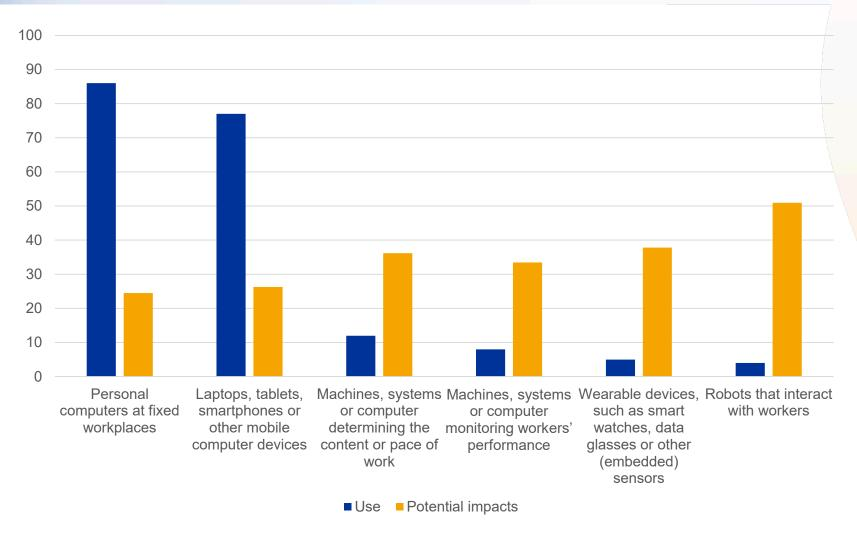
Base: all establishments in the EU27.





### Digitalisation and impact on OSH, 2019

(%establishments, EU27)



Base: all establishments in the EU27.





### Digitalisation and impact on OSH, 2019

(%establishments, EU27)

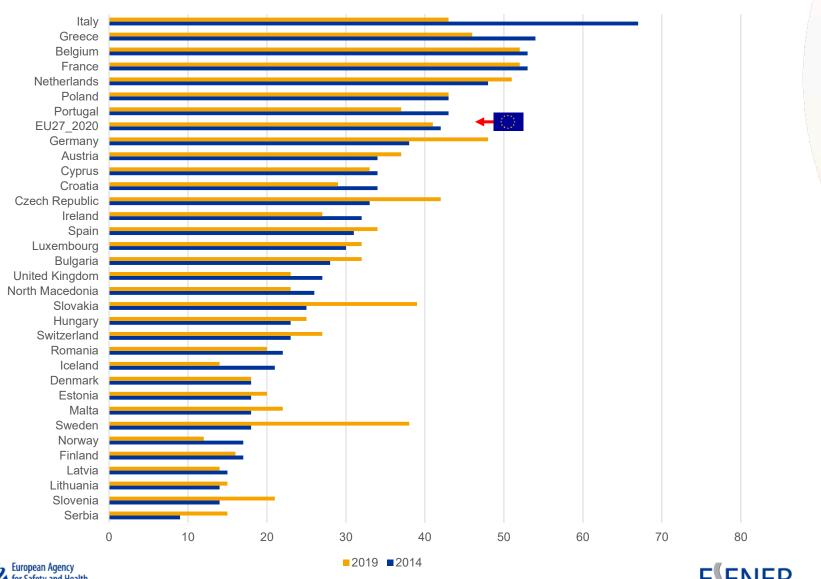
| Impact on health and safety   | % establishments<br>(EU27) |
|---|----------------------------|
| Need for continuous training to keep skills updated                       | 77%                        |
| Prolonged sitting   | 65%                        |
| More flexibility for employees in terms of place of work and working time | 63%                        |
| Increased work intensity or time pressure                                 | 58%                        |
| Repetitive movements  | 58%                        |
| Information overload  | 52%                        |
| Blurring boundaries between work and private life                         | 47%                        |
| Fear of job loss  | 21%                        |

Base: all establishments in the EU27 reporting (1) the use a digital technologies and (2) discussing their impact on the health and safety of their workers, ESENER-3 (2019).





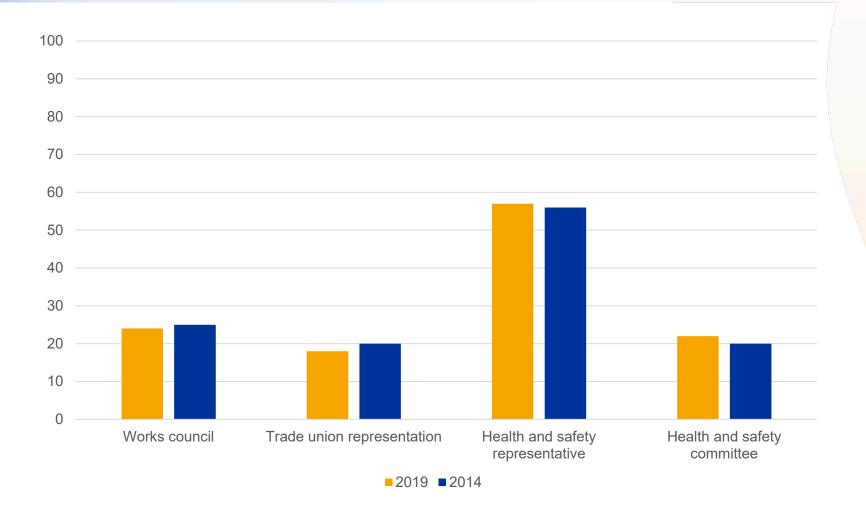
## Complexity of legal obligations as a major difficulty in addressing health and safety, by country, 2014-2019 (% establishments).





E ENER

# Forms of employee representation, 2014-2019 (% establishments, EU27)

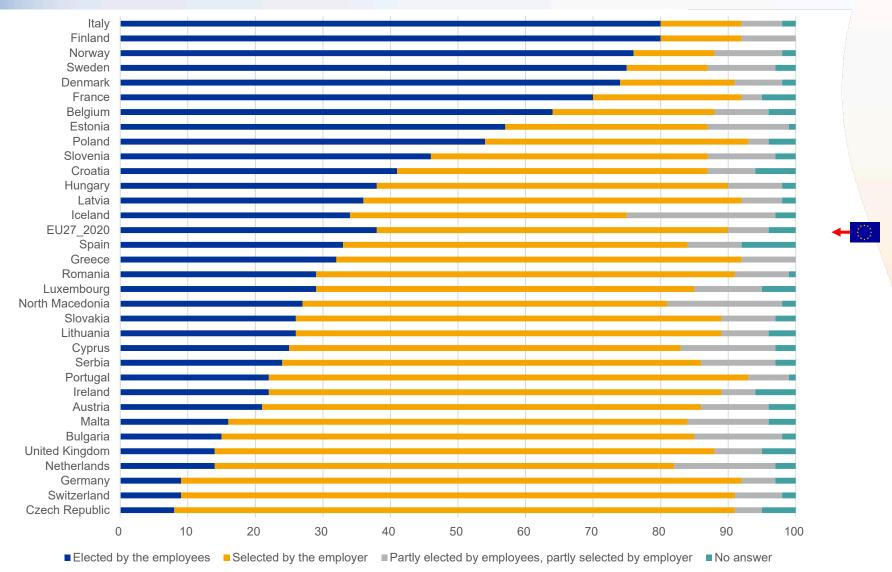


Base: all establishments in the EU27 - national size thresholds apply.





# Appointment of health and safety representatives, by country, 2019 (% establishments)





Base: all establishments.

**E**ENER

# ESENER Resources www.esener.eu

#### Publications

- Descriptive overview reports (English)
- Summary of main findings (25 languages)
- In-depth secondary analysis reports (English)

#### Methodology

- Background information, including technical reports.
- Master and national questionnaires
- https://oshwiki.eu/wiki/ESENER 2019 Methodology

#### Data

- <u>'Mapping tool'</u> showing results by country, size and sector
- Access to full micro-data for non-commercial use
  - UKDS
  - GESIS





### **ESENER Data Visualisation Tool**



### Available in all EU official languages plus:

- Icelandic
- Macedonian
- Norwegian
- Russian
- Serbian





#### **ESENER Outlook**

- Next wave: planned for 2024
  - Preparatory work 2022-2023
  - ESENER 2019 ex-post evaluation
- Same methodological approach comparability
  - Target respondent
  - Questionnaire
  - Survey mode CATI (CAWI)
- COVID-19
- Co-operation





### **THANK YOU!**

Q&A

www.esener.eu



